

ADOPTION INCENTIVE

ANNUAL REPORT

Department of Children and Families

Office of Child Welfare

November 15, 2021

Shevaun L. Harris

Ron DeSantis

Secretary

Governor

Table of Contents

Purpose2
Comprehensive Baseline Assessment3
2021 Adoption Baseline Data3
Conclusions10
Attachments:
Adoption Incentive Annual Report
Appendix ATotal Adoptions and the Number of Families Who Adopted One or More Children
Appendix BTotal Adoptions and Percent Change in Total Number of Adoptions
Appendix CNumber of Children Who are Eligible for Adoption Who Were Adopted and Percent of Eligible Children
Appendix DLength of Stay from Last Removal to Termination of Parental Rights and Termination of Parental Rights to Adoption
Annual Adoption Survey
Post Communication Survey

Purpose

The Adoption Incentive Program is intended to improve the achievement of permanency, stability, and well-being for children residing in foster care who cannot be reunited with their families through the development of specific and measurable performance standards. Section 409.1662(4), Florida Statutes (F.S.), requires the Florida Department of Children and Families (Department) to provide an annual report to the Governor and Legislature of the established negotiated targets, outcomes achieved, and incentive payments made to each Community-Based Care lead agency (CBC) during the previous state fiscal year.

In fiscal year, 2020-2021 the Adoption Incentive Program was unfunded. At the point the adoption incentive program funding is reallocated, specified adoption performance standards will be identified and negotiated with each CBC.

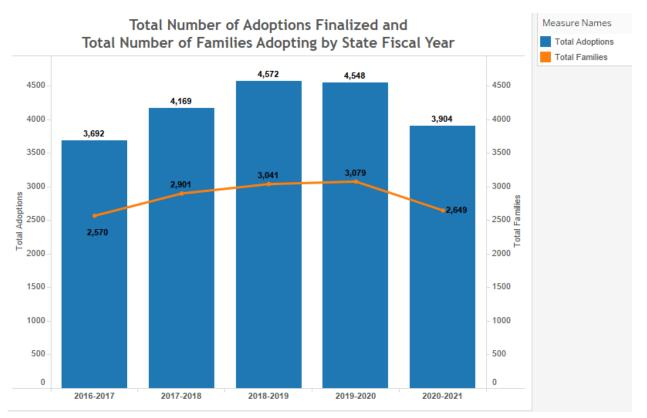
Section 409.1662(2)(a), F.S., requires the completion of a baseline assessment of performance in the areas listed below. In establishing the baseline assessment, some limitations to available data exist, which are described throughout this report. The most recent five years of available data were evaluated for the following adoption performance areas:

- 1. The number of families attempting to adopt children from foster care and the number of families completing the adoption process.
- 2. The number of children eligible for adoption and the number of children whose adoptions were finalized.
- 3. The length of time eligible children waited for adoption.
- 4. The number of adoptions that resulted in disruption or dissolution and the subset of those disrupted adoptions that were preventable by the CBC or the subcontracted provider.
- 5. The length of time taken to complete each phase of the adoption process.
- 6. The expenditures made to recruit adoptive homes and a description of any initiatives to improve adoption performance or streamline the adoption process.
- 7. The results of any specific effort to gather feedback from prospective adoptive parents, adoptive parents, children in the child welfare system, adoptees, and other stakeholders.
- 8. The use of evidence-based, evidence-informed, promising, and innovative practices in recruitment, orientation, and preparation of appropriate adoptive families; matching children with families; supporting children during the adoption process; and providing post-adoptive support.

Comprehensive Baseline Assessment

Per section 409.1662(2)(a), F.S., the Department conducted a comprehensive baseline assessment of the eight required adoption performance areas. Five years of available data were analyzed for each of the adoption performance areas. To compile this report, the available data were extracted from the Florida Safe Families Network (FSFN), which is Florida's child welfare system of record. Any variation in this data collection methodology is noted in the report.

2021 Adoption Baseline Data



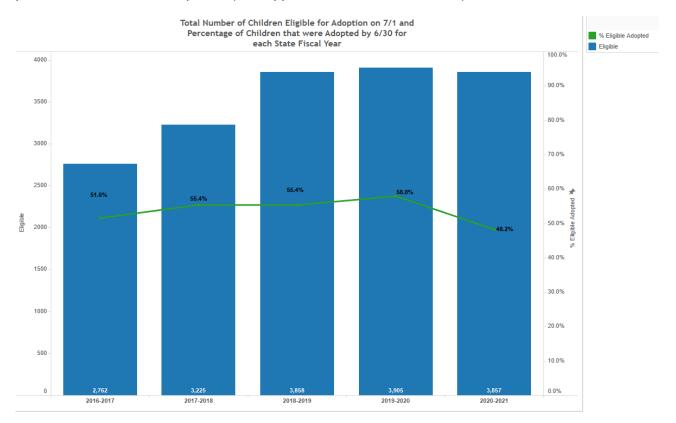
1. The number of families attempting to adopt children from foster care and the number of families completing the adoption process.

The number of families attempting to adopt is not tracked. The chart above depicts the total number of adoptions through the Department and the actual number of families who adopted at least one child each state fiscal year during the five-year assessment period (See Appendix A for data at the CBC level). Families interested in adopting have multiple avenues to assist them in starting the adoption process.

Between SFY 2016-2017 and SFY 2020-2021, the number of finalized adoptions increased from 3,692 to 3,904, and the number of families who adopted one or more children from foster care increased from 2,570 to 2,649. The expansion of the Adoption Benefits Program for State and Other Qualifying Employees provided for in section 409.1664, F.S., may have contributed to the rise in the total number of adoptions and the number of families adopting from the foster care system for SFY 2020-2021.

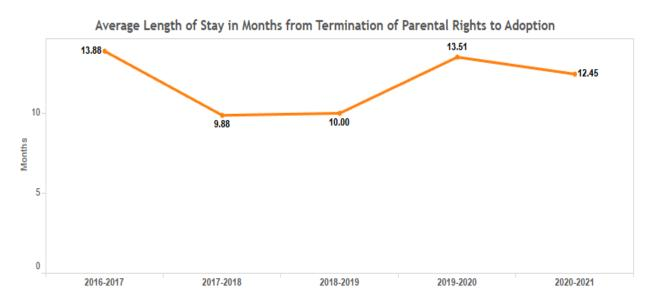
2. The number of children eligible for adoption and the number of children whose adoptions were finalized.

The chart below illustrates the overall trend in the number of children eligible for adoption on July 1 of the fiscal year and the subset of those children who were subsequently adopted by June 30 of that fiscal year. The number of children eligible for adoption decreased from 3,905 in SFY 2019-2020 to 3,857 in SFY 2020-2021, and the percent adopted decreased from 58.0 percent to 48.2 percent for the same time period (see Appendix B for CBC level data).



3. The length of time eligible children waited for adoption.

In Florida, children are not eligible for adoption until the parental rights of their legal and/or biological parents have been terminated. The chart below represents the average length of time from the termination of parental rights (TPR) to finalized adoption for children who had a finalized adoption during the five-year baseline assessment period. The chart shows a decrease of the statewide average for the length of time from TPR to adoption finalization from 13.51 months in SFY 2019-2020 to 12.45 months in SFY 2020-2021 (see Appendix C for CBC level data).



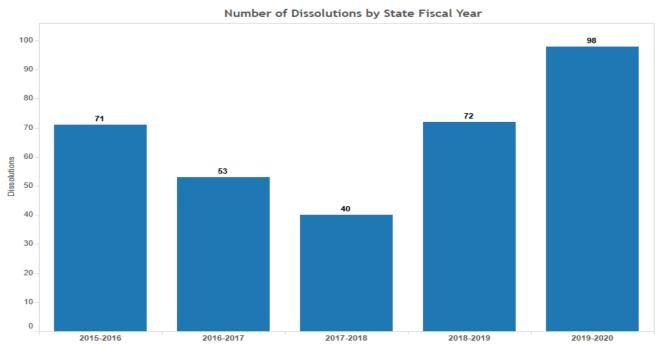
4. The number of adoptions that resulted in disruption or dissolution and the subset of those disrupted adoptions that were preventable by the lead agency or the subcontracted provider.

The following chart shows a listing of the total disruptions and those that were preventable by the CBC or the subcontracted provider. A preventable disruption is defined as a family withdrawing their expressed intent to adopt due to the family no longer being interested in adoption prior to the adoption being finalized, while a disruption is defined as removing a child from a pre-adoptive placement prior to adoption finalization. The data displayed illustrates disruptions from the last reporting period until the end of SFY 2020-2021. As indicated below, 14 of the 18 CBCs have had five or less disruptions for a total of 61 preventable disruptions for SFY 2020-2021.

	Preventable Disruptions ugh June 30, 2021		
Primary Agency	Number of Preventable Disruptions	Total Disruptions	Percent Preventable
C 1 FamiliesFirst Network	7	8	87.50%
C 2 & 14 Northwest Florida Health Network	3	6	50.00%
C 3 & 8 Partnership Strong Families	10	11	90.91%
C 4 Clay - Kids First Florida	0	0	0.00%
C 4 Family Support Svcs North Fla	6	14	42.86%
C 5 Kids Central, Inc.	4	17	23.53%
C 6 Eckerd Community Pinellas/Pasco	2	4	50.00%
C 7 Community Partnership Children	1	1	100.00%
C 7 St. Johns Family Integrity	0	0	0.00%
C 9 & 18 Embrace Families CBC	5	6	83.33%
C 10 Heartland for Children	2	2	100.00%
C 11 & 16 Citrus Health Network	8	9	88.89%
C 12 Sarasota Safe Children Coalition	3	5	60.00%
C 13 Eckerd Community Hillsborough	4	4	100.00%
C 15 ChildNet Palm Beach	3	4	75.00%
C 17 ChildNet Broward	2	4	50.00%
C 19 Communities Connected for Kids CBC	1	1	100.00%
C 20 Children's Network of SW Fla	0	1	0.00%
Statewide	61	97	62.89%

Source: OCWDRU Report #1219 - Expressed Intent to Adopt Withdrawn

Rule 65C-16.001(12), Florida Administrative Code, defines dissolution as the return of a child to out-of-home care and the subsequent termination of the parental rights of the adoptive parents. Dissolutions continue to be tracked manually by the CBCs and the Department's Statewide Adoption Program Specialist.



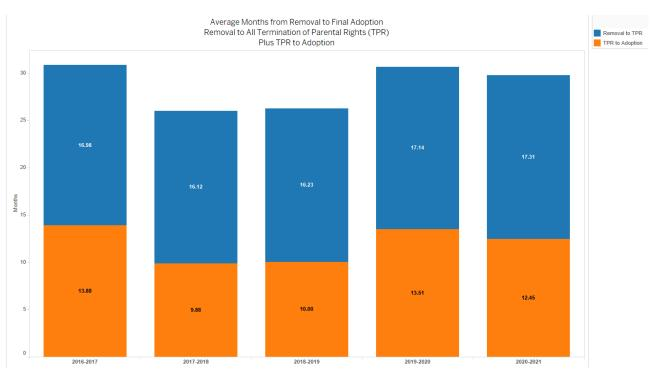
Note: The Number of Dissolutions by State Fiscal Year is reported up to the previous fiscal year due to data entry limitations.

The chart above shows an increase from 72 dissolutions in SFY 2018-2019 to 98 dissolutions in SFY 2019-2020. CBCs reported that most dissolutions occurred due to behavioral challenges and mental health needs that some adoptive parents indicated that they were unable to manage. Additional funding received through the 2021 legislative session is being provided to the CBCs to expand post adoption services to better support families in an effort to prevent dissolutions.

5. The time taken to complete each phase of the adoption process.

There are two clear phases of the adoption process. The first phase of the adoption process is the time between the removal of the child from their biological and/or legal parents to the termination of paternal rights of both parents. The second phase of the adoption process begins with the termination of parental rights of both parents and ends with the finalized adoption of the child.

The chart below displays the length of time to complete each phase of the adoption process during the last five state fiscal years, as well as the total length of time it took to reach adoption completion (see Appendix D for CBC level data). Although there was a slight increase in the amount of time from removal to TPR of 0.17 percent from SFY 2019-2020 to SFY 2020-2021, there was a decrease in the length of time from TPR to adoption of 1.06 percent from SFY 2019-2020 to SFY 2020-2021.



6. The expenditures made to recruit adoptive homes and a description of any initiative to improve adoption performance or streamline the adoption process.

CBC Lead Agencies and their subcontracted providers utilize several resources such as foster and adoptive parent support groups, community fairs, churches, local media outlets, and social media to recruit adoptive homes for available children throughout the state. While all CBC lead agencies

and their subcontractors completed recruitment activities from July 2020 through June 2021, only Eckerd Community Alternatives reported adoption-specific recruitment activities. The total expenditures reported by CBCs for adoption-related activities were \$0.

	Expendi	itures for Ad	option Re	lated Activit	es, July 1,	2020 - June 3	30, 2021			
	# Child Specific	Child Specific	# General	General	# Targeted	Targeted	# Other		Total	Total
Primary Agency	Activities	Expenditures	Activities	Expenditures	Activities	Expenditures	Activities	Other Expenditures	Events	Expenditures
Eckerd Community Alternatives	0	\$0	1	\$0	0	\$0	1	\$0	2	\$0
Statewide	0	\$0	1	\$0	0	\$0	1	\$0	2	\$0

7. The results of any specific effort to gather feedback from prospective adoptive parents, adoptive parents, children in the child welfare system, adoptees, and other stakeholders.

<u>Annual Adoption Survey</u>: The Department, in conjunction with the CBCs, conducted an Annual Adoption Survey to gather feedback from prospective and adoptive parents, children in the child welfare system, adoptees, and other stakeholders.

The survey inquired as to the participants' overall adoption experience, the quality and timeliness of services, and post-adoption services/supports in their area. A total of 871 responses were received. A copy of the survey instrument is attached to this report, as well as the outcomes.

Overall, participants reported that their CBCs excelled in three areas: the timely completion of the adoption home study, offering transparency during the adoption process, and responding to questions timely. The majority of participants expressed that the CBCs could improve in the following areas: post-adoption services/supports and assistance with accessing post-adoption services/supports.

<u>Post Communication Survey</u>: Per 39.812(6), F.S., once a child's adoption is finalized, the community-based care lead agency must make a reasonable effort to contact the adoptive family by telephone 1 year after the date of finalization of the adoption as a postadoption service. The intent of the survey is to determine the types of services received by the family and the quality of those services. The Department received 73 responses to the 20/21 survey. A copy of the survey instrument and outcomes is attached in this report.

Based on the total number of survey participants, the majority of the families indicated that they requested assistance with accessing mental health services, adoption subsidies, and Medicaid benefits. Due to the limited number of responses received, the Department is unable to determine statewide trends regarding post-adoption services and supports. However, the Department continues to offer statewide trainings to CBCs, Case Management Organizations, and adoptive parents on topics that include maintenance adoption subsidy, Medicaid, and post-adoption services and supports.

8. The use of evidence-based, evidence-informed, promising, and innovative practices in recruitment, orientation, and preparation of appropriate adoptive families, matching children with families, supporting children during the adoption process, and providing post-adoptive support.

CBCs throughout the state reported the deployment of various tools and practices used in the preparation of appropriate adoptive families, matching children with families, and providing post-adoption supports.

Embrace Families

In SFY 2020-2021, Embrace Families implemented Emotional Support Services which utilizes a community provider to assist post-adoptive families with navigating community resources. This new service reduced Adoption Dissolutions by 50 percent from the previous SFY of families actively engaged with Embrace Families Post Adoption Services.

Embrace Families also implemented a Care Coordination model which consists of Post-Adoption Services (PAS), Behavioral Health Coordinator (BHC) and Clinical Coordination (CC) designed to conduct ongoing assessment, service referrals and monitoring with families. PAS BHC/CC staff coordinate and collaborate with Diversion Services/Family Support Services. They have served a total of 262 families and 531 clients.

Eckerd Hillsborough

During SFY 2020-2021, Eckerd Hillsborough restructured Professional Parenting Training to focus specifically on needs of targeted youth available for adoption. The training adds a trauma informed focus regarding the impact trauma has on the brain. Eckerd also shifted training to a web-based classroom model to ensure ongoing services are provided to families during times of uncertainty.

Statewide Practices

Some commonly used recruitment activities that have continued to be successfully utilized throughout the state by the CBCs and their subcontracted providers include featuring portraits of available children on Florida's Explore Adoption website, using the Adopt Us Kids and Children Awaiting Parents national websites, and Family Match. In addition, several CBCs have continued the use of Heart Galleries to recruit families for children with unidentified adoptive homes by displaying professional portraits on a centralized website and within the communities at local businesses and churches.

Conclusions

The Department implemented the statutory requirements and goals associated with the Comprehensive Baseline Assessment. Once funding is reallocated, all components of the Adoption Incentive Program contained in section 409.1662, F.S., will be reinstated. The Department completed the baseline assessment required by section 409.1662(2)(a), F.S., which outlined several positive strides in adoption trends throughout the state. The Department will continue to work with CBCs to improve these trends and ensure that all children available for adoption achieve permanency by finding their forever family.



ADOPTION INCENTIVE

ANNUAL REPORT

Appendices A – D

Department of Children and Families

Office of Child Welfare

November 15, 2021

Appendix A

Number of Children Adopted and the Number of Families who Adopted One or More Children by State Fiscal Year												
	2016	-2017	2017	-2018	2018-	2019	2019	-2020	2020-	-2021		
Agency	# of Children Adopted	Total Families										
C 1 FamiliesFirst Network	247	165	307	213	268	179	287	176	315	194		
C 2 & 14 NWF Health Network	194	134	220	157	207	142	174	119	228	143		
C 3 & 8 Partnership Strong Families	178	129	185	131	273	174	232	155	167	119		
C 4 Clay - Kids First Florida	53	36	73	48	67	51	88	63	82	54		
C 4 Family Support Svcs North Fla	245	144	361	221	389	233	416	254	266	179		
C 5 Kids Central, Inc.	188	128	196	141	230	155	306	213	276	181		
C 6 Eckerd Community Pinellas/Pasco	315	218	319	223	401	287	332	236	366	267		
C 7 Community Partnership Children	208	149	245	174	275	186	287	198	124	91		
C 7 St. Johns Family Integrity	45	35	56	36	61	38	50	99	35	26		
C 9 & 18 Embrace Families CBC	235	169	300	196	302	200	326	217	270	185		
C 10 Heartland for Children	144	98	145	102	171	115	170	119	180	118		
C 11 & 16 Citrus Health Network	360	246	304	218	358	227	281	197	173	128		
C 12 Sarasota Safe Children Coalition	120	90	134	90	186	131	135	28	153	108		
C 13 Eckerd Community Hillsborough	262	184	296	203	292	195	375	253	314	191		
C 15 ChildNet Palm Beach	171	129	178	138	183	121	189	135	146	113		
C 17 ChildNet Broward	288	209	314	232	348	245	336	233	210	157		
C 18 Brevard Family Partnership	97	68	145	109	165	117	137	95	153	100		
C 19 Communities Connected for Kids	145	97	186	131	167	118	190	117	168	117		
C 20 Children's Network of SW Fla	196	141	199	138	221	169	237	171	233	170		
Other (DCF Child Welfare, Manatee)	1	1	6	3	8	6	0	1	10	8		
Statewide	3,692	2,570	4,169	2,904	4,572	3,041	4,548	3,079	3,869	2,649		

Appendix B

Total Adoption	s and Perce	ent Change	e in Total	Number	of Adoptic	on by State	e Fiscal Ye	ear	
	2016-2017	2017-2018		2018-	-2019	2019-	2020	2020	-2021
Agency	Adoption	% Change in Total Adoptions	Adoption	% Change in Total Adoptions	Adoption	% Change in Total Adoptions	Adoption	% Change in Total Adoptions	Adoption
C 1 FamiliesFirst Network	247	24.29%	307	-12.70%	268	7.09%	287	9.76%	315
C 2 & 14 NWF Health Network	194	13.40%	220	-5.91%	207	-15.94%	174	31.03%	228
C 3 & 8 Partnership Strong Families	178	3.93%	185	47.57%	273	-15.02%	232	-28.02%	167
C 4 Clay - Kids First Florida	53	37.74%	73	-8.22%	67	31.34%	88	-6.82%	82
C 4 Family Support Svcs North Fla	245	47.35%	361	7.76%	389	6.94%	416	-36.06%	266
C 5 Kids Central, Inc.	188	4.26%	196	17.35%	230	33.04%	306	-9.80%	276
C 6 Eckerd Community Pinellas/Pasco	315	1.27%	319	25.71%	401	-17.21%	332	10.24%	366
C 7 Community Partnership Children	208	17.79%	245	12.24%	275	4.36%	287	-56.79%	124
C 7 St. Johns Family Integrity	45	24.44%	56	8.93%	61	-18.03%	50	-30.00%	35
C 9 & 18 Embrace Families CBC	235	27.66%	300	0.67%	302	7.95%	326	-17.18%	270
C 10 Heartland for Children	144	0.69%	145	17.93%	171	-0.58%	170	5.88%	180
C 11 & 16 Citrus Health Network	360	-15.56%	304	17.76%	358	-21.51%	281	-38.43%	173
C 12 Sarasota Safe Children Coalition	120	11.67%	134	38.81%	186	-27.42%	135	13.33%	153
C 13 Eckerd Community Hillsborough	262	12.98%	296	-1.35%	292	28.42%	375	-16.27%	314
C 15 ChildNet Palm Beach	171	4.09%	178	2.81%	183	3.28%	189	-22.75%	146
C 17 ChildNet Broward	288	9.03%	314	10.83%	348	-3.45%	336	-37.50%	210
C 18 Brevard Family Partnership	97	49.48%	145	13.79%	165	-16.97%	137	11.68%	153
C 19 Communities Connected for Kids	145	28.28%	186	-10.22%	167	13.77%	190	-11.58%	168
C 20 Children's Network of SW Fla	196	1.53%	199	11.06%	221	7.24%	237	-1.69%	233
Other (DCF Child Welfare, Manatee)	1	500.00%	6	33.33%	8	-100.00%	0		10
Statewide	3,692	12.92%	4,169	9.67%	4,572	-0.52%	4,548	-14.93%	3,869

Appendix C

Number of Childre	n who v	vere Elig	gible for	Adopti	on on 7,	/1 who	were A	dopted	by 6/30	and Pe	rcent of	f Childre	en Adop	oted		
		2016-201	L7	2017-2018			2018-2019				2019-202	0		2020-2021		
Agency	Eligible	Eligible Adopted	% Eligible Adopted	Eligible	Eligible Adopted	% Eligible Adopted	Eligible	Eligible Adopted	U U	Eligible	Eligible Adopted	% Eligible Adopted	Eligible	Eligible Adopted	% Eligible Adopted	
C 1 FamiliesFirst Network	350	173	49.4%	348	213	61.2%	363	169	46.6%	341	202	59.2%	378	215	56.9%	
C 2 & 14 NWF Health Network	154	77	50.0%	145	77	53.1%	169	107	63.3%	174	96	55.2%	164	84	51.2%	
C 3 & 8 Partnership Strong Families	133	76	57.1%	162	93	57.4%	253	154	60.9%	166	123	74.1%	140	83	59.3%	
C 4 Clay - Kids First Florida	37	22	59.5%	61	40	65.6%	51	31	60.8%	83	55	66.3%	59	34	57.6%	
C 4 Family Support Svcs North Fla	121	69	57.0%	161	93	57.8%	191	143	74.9%	222	150	67.6%	124	52	41.9%	
C 5 Kids Central, Inc.	166	88	53.0%	223	132	59.2%	283	143	50.5%	385	192	49.9%	341	167	49.0%	
C 6 Eckerd Community Pinellas/Pasco	299	166	55.5%	333	178	53.5%	411	227	55.2%	402	208	51.7%	564	266	47.2%	
C 7 Community Partnership Children	140	90	64.3%	186	105	56.5%	269	165	61.3%	227	154	67.8%	159	58	36.5%	
C 7 St. Johns Family Integrity	17	7	41.2%	29	15	51.7%	45	21	46.7%	21	13	61.9%	19	6	31.6%	
C 9 & 18 Embrace Families CBC	113	66	58.4%	123	79	64.2%	116	87	75.0%	127	81	63.8%	132	69	52.3%	
C 10 Heartland for Children	90	52	57.8%	91	62	68.1%	90	50	55.6%	134	71	53.0%	147	82	55.8%	
C 11 & 16 Citrus Health Network	218	83	38.1%	256	143	55.9%	308	169	54.9%	281	150	53.4%	262	90	34.4%	
C 12 Sarasota Safe Children Coalition	114	50	43.9%	178	97	54.5%	198	111	56.1%	182	81	44.5%	185	90	48.6%	
C 13 Eckerd Community Hillsborough	167	82	49.1%	235	98	41.7%	256	119	46.5%	386	197	51.0%	424	200	47.2%	
C 15 ChildNet Palm Beach	130	72	55.4%	156	75	48.1%	155	74	47.7%	101	47	46.5%	85	31	36.5%	
C 17 ChildNet Broward	220	109	49.5%	245	131	53.5%	317	139	43.8%	296	178	60.1%	228	94	41.2%	
C 18 Brevard Family Partnership	45	16	35.6%	81	35	43.2%	91	57	62.6%	81	51	63.0%	111	61	55.0%	
C 19 Communities Connected for Kids	132	69	52.3%	109	74	67.9%	131	76	58.0%	160	120	75.0%	159	84	52.8%	
C 20 Children's Network of SW Fla	116	58	50.0%	103	47	45.6%	161	94	58.4%	136	94	69.1%	176	95	54.0%	
Statewide	2,762	1,425	51.6%	3,225	1,787	55.4%	3,858	2,136	55.4%	3905	2,263	58.0%	3857	1,861	48.2%	

Length of Stay from	Last Rem	noval to 1	[ermi	ination	of Paren [®]	tal Ri	ghts and	d Termin	ation	of Pare	ntal Rig	hts to	Adopti	on	
	2	2016-2017			2017-2018			2018-2019			019-2020		2020-2021		
	Removal to TPR	TPR to Adoption	Total LOS	Removal to TPR	TPR to Adoption		Removal to TPR	TPR to Adoption		Removal to TPR	TPR to Adoption		Removal to TPR	TPR to Adoption	Total LOS
Agency															
C 1 FamiliesFirst Network	14.59	14.15	28.74	14.69	13.94	29.04	15.72	12.45	28.60	15.70	15.68	31.92	17.04	14.32	31.91
C 2 & 14 NWF Health Network	16.18	12.47	28.66	14.89	9.42	24.67	14.52	13.01	27.90	16.99	11.08	26.91	16.96	11.66	29.14
C 3 & 8 Partnership Strong Families	11.99	11.84	23.82	12.17	8.61	21.22	17.57	5.07	20.76	19.54	14.85	23.04	13.57	10.13	24.02
C 4 Clay - Kids First Florida	14.69	10.93	25.62	15.14	6.88	22.52	11.76	8.52	27.34	13.40	11.95	25.78	18.77	11.63	30.65
C 4 Family Support Svcs North Fla	14.71	10.24	24.95	11.43	7.13	19.10	17.49	10.23	18.46	18.73	14.49	18.23	11.20	7.95	19.55
C 5 Kids Central, Inc.	15.99	13.72	29.71	16.07	12.54	29.11	14.66	12.30	30.73	16.71	11.69	33.48	17.95	15.72	34.17
C 6 Eckerd Community Pinellas/Pasco	15.96	12.71	28.67	15.68	11.23	27.48	15.98	10.66	27.04	16.29	15.17	30.40	16.58	14.33	31.32
C 7 Community Partnership Children	19.08	11.25	30.33	16.57	9.56	26.65	18.51	9.42	28.35	18.94	13.94	30.43	18.12	11.40	29.64
C 7 St. Johns Family Integrity	17.90	23.64	41.54	15.11	7.24	22.57	11.36	6.75	23.13	10.17	9.19	24.12	18.65	5.82	24.57
C 9 & 18 CBC Embrace Families CBC	19.66	15.72	35.38	18.04	9.71	28.19	19.49	8.21	27.91	21.33	10.14	26.71	20.90	10.32	31.47
C 10 Heartland for Children	19.28	16.02	35.30	18.79	10.62	29.86	16.58	13.97	28.14	19.10	16.72	30.61	17.74	14.36	32.50
C 11 & 16 Citrus Health Network	16.18	18.83	35.02	14.16	11.13	25.57	17.00	10.00	27.48	16.85	14.97	28.41	16.34	11.53	28.11
C 12 Sarasota Safe Children Coalition	14.80	12.46	27.26	16.08	11.81	28.36	16.85	11.36	28.47	17.29	11.41	29.61	15.41	14.75	30.72
C 13 Eckerd Community Hillsborough	18.99	19.75	38.74	20.53	10.31	31.38	18.59	11.86	30.86	21.26	14.05	32.77	20.99	14.78	36.04
C 15 ChildNet Palm Beach	18.38	10.86	29.24	16.06	9.69	26.16	15.95	10.34	26.52	16.36	17.53	26.66	18.07	9.71	27.78
C 17 ChildNet Broward	19.73	16.54	36.27	18.35	8.95	27.76	18.31	9.93	28.83	18.14	14.75	30.51	17.09	13.68	30.92
C 18 Brevard Family Partnership	24.42	12.54	36.96	19.95	7.64	27.37	15.89	10.17	26.40	15.75	10.94	26.45	16.97	13.47	30.63
C 18 CBC Central Fla Seminole	13.95	16.10	30.05												
C 19 Communities Connected for Kids	21.95	11.69	33.65	15.90	9.12	25.46	14.32	7.86	22.60	15.35	10.71	26.05	16.89	11.50	28.88
C 20 Children's Network of SW Fla	21.09	14.12	35.21	19.04	7.55	26.96	18.31	7.83	26.62	19.81	11.66	28.18	19.65	9.97	29.96
Statewide	16.98	13.88	30.87	16.12	9.88	26.44	16.23	10.00	26.63	17.14	13.51	28.15	17.31	12.45	30.09



ANNUAL ADOPTION SURVEY

July 2020 – June 2021

Department of Children and Families

Office of Child Welfare

November 15, 2021

Shevaun L. Harris

Secretary

Ron DeSantis

Governor

Introduction

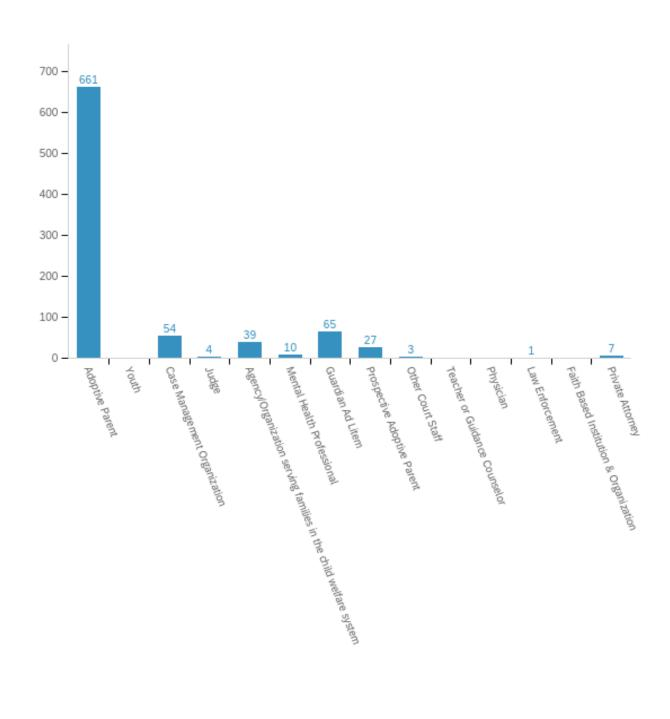
In an effort to improve, the Department of Children and Families is soliciting your feedback through the Annual Adoption Survey. Your perspectives, input and support are critical to the continued growth of our child welfare system.

The Annual Adoption Survey should take approximately **7 minutes** to complete. Responses to this survey are anonymous.

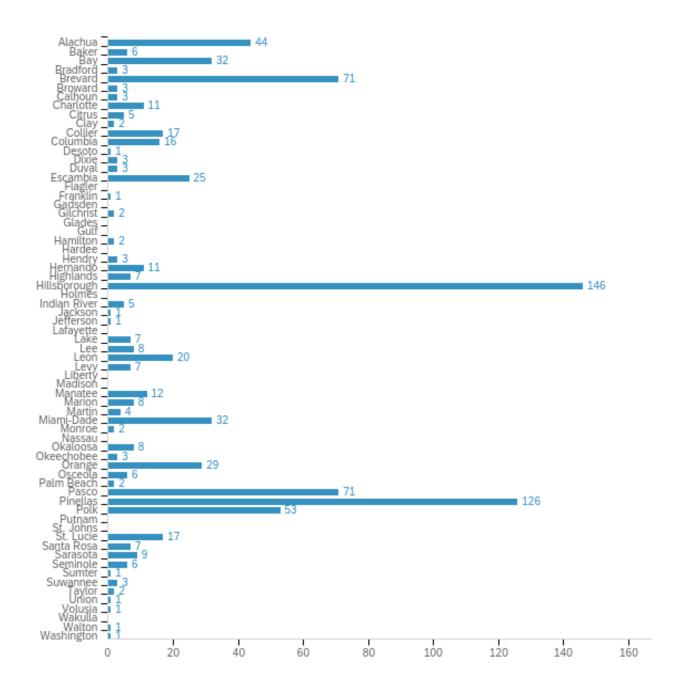
Thank you in advance for your response.

Annual Adoption Survey -2020-2021

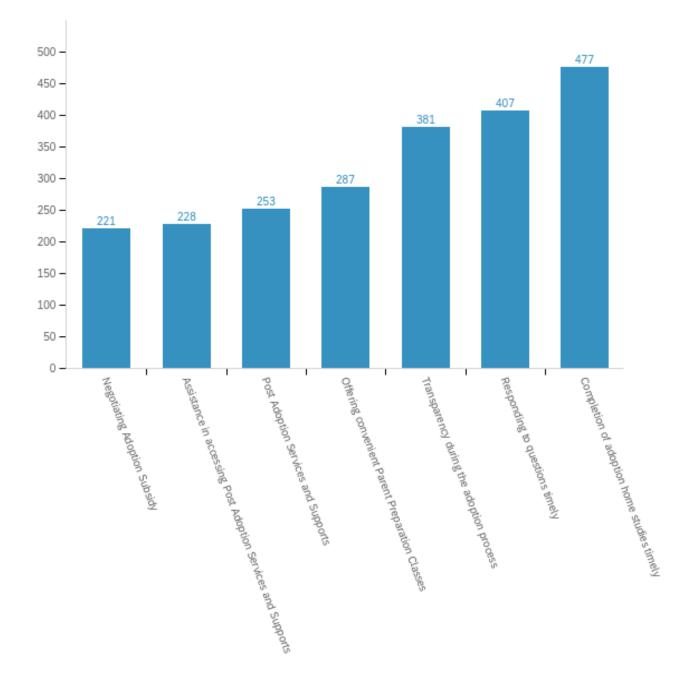
Please select your primary involvement in the adoption process, if any:

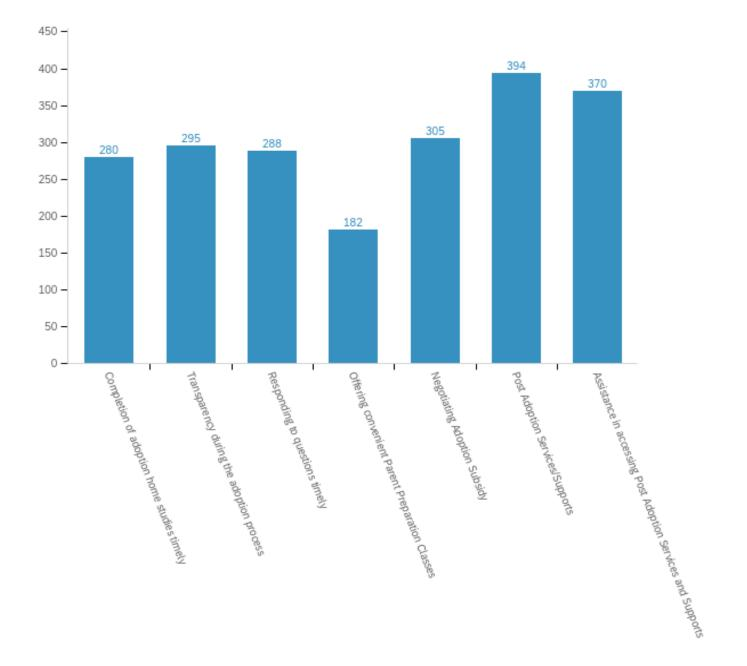


What is the primary county you work in or worked with during your adoption process?

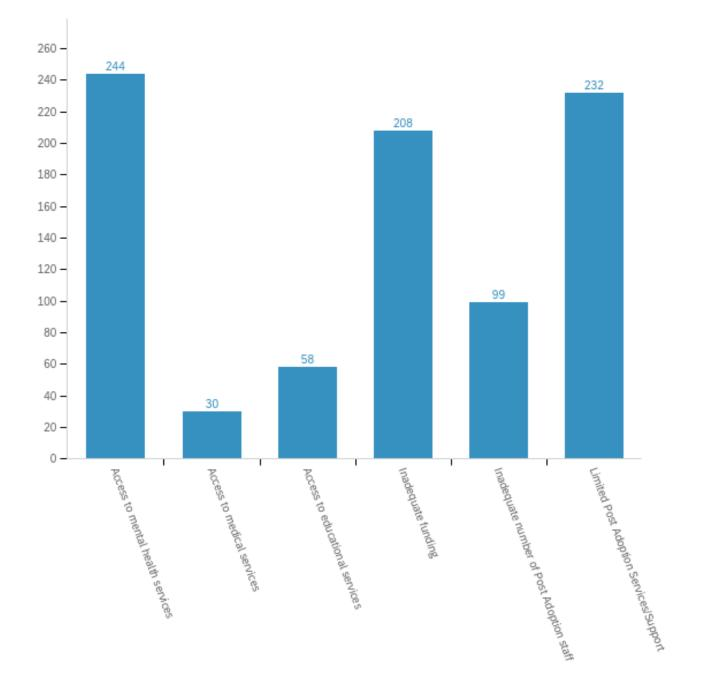


What area(s) does your lead Community Based Care Agency and/or Case Management Organization Agency excel in? Please select all that apply.

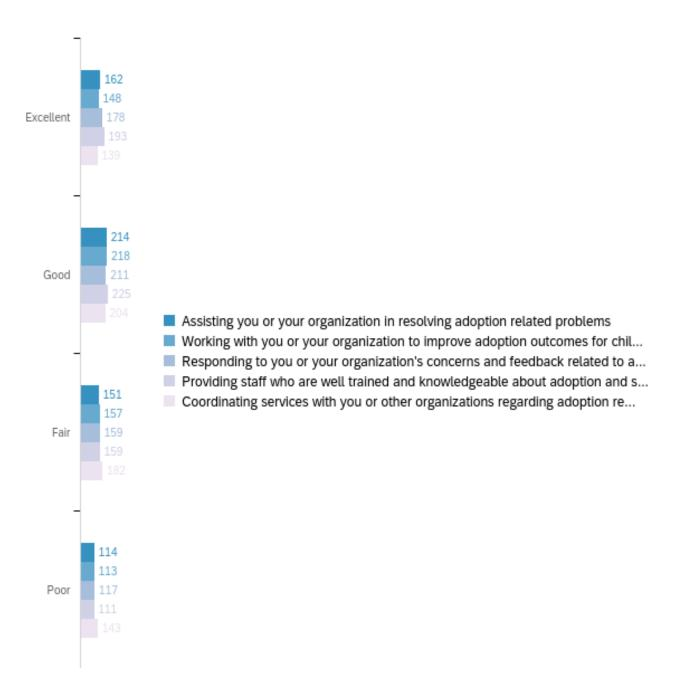




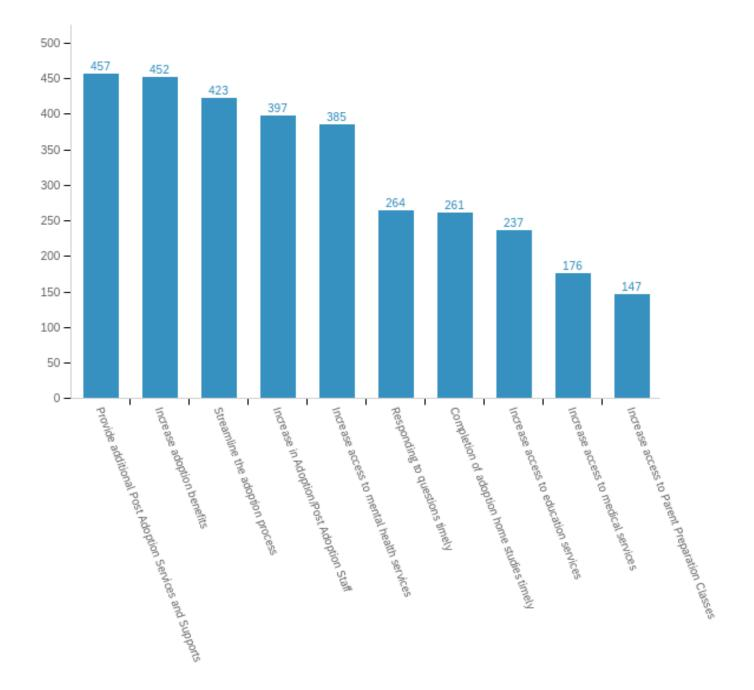
What area(s) does your lead Community Based Care Agency and/or Case Management Organization Agency need to improve in? Please select all that apply. What do you believe is the number one challenge affecting the stability and well-being of Florida's adoptive children?

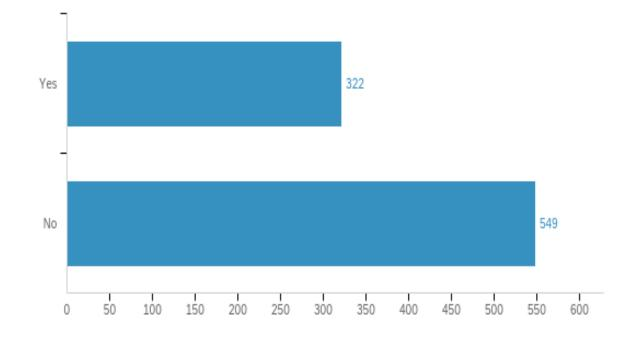


Based on your experience during the last 12 months, please rate the quality and timeliness of the following:



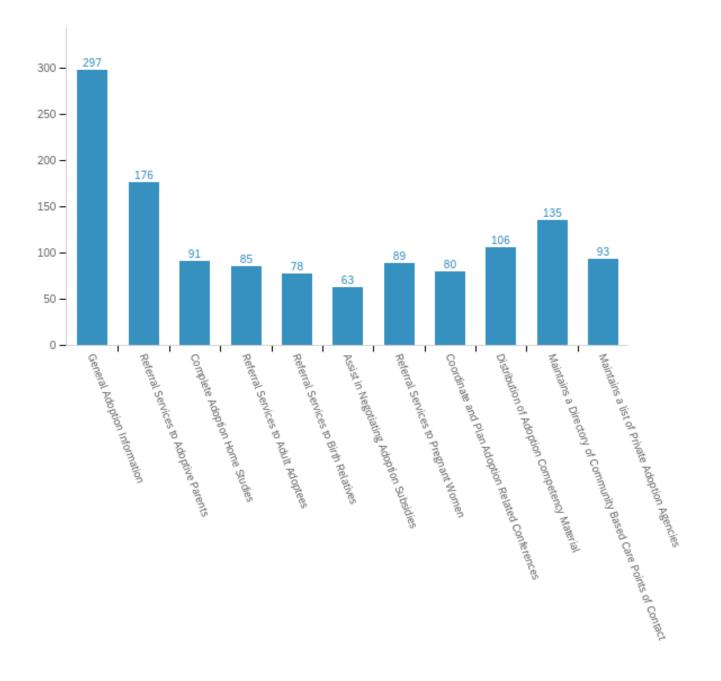
In what way can the state of Florida improve their adoption service delivery? Please select all that apply.





Are you aware that the State of Florida has an Adoption Information Center?

Based on the knowledge, what services does Florida's Adoption Information Center offer? Please select all that apply.





POST COMMUNICATION SURVEY

Department of Children and Families

Office of Child Welfare

November 15, 2021

Shevaun L. Harris

Secretary

Ron DeSantis

Governor

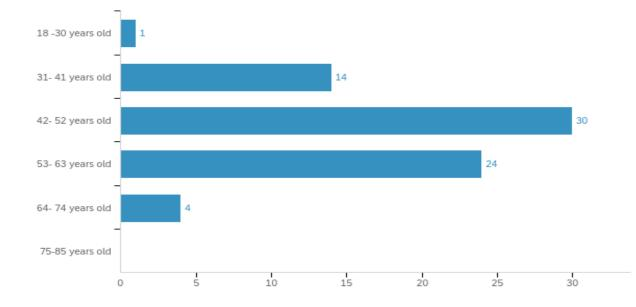
Introduction

In order to assess the quality and quantity of our post adoption programs, we need to hear from our adoptive parents who are the true customers of post adoption services. Post adoption services include all services and staff available to assist you as an adoptive parent and your adopted child, until the child turns age 18.

Please help us by taking a little time to answer the questions below. The Post Adoption Communication Survey should take less than **15 minutes** to complete. Responses to this survey are anonymous.

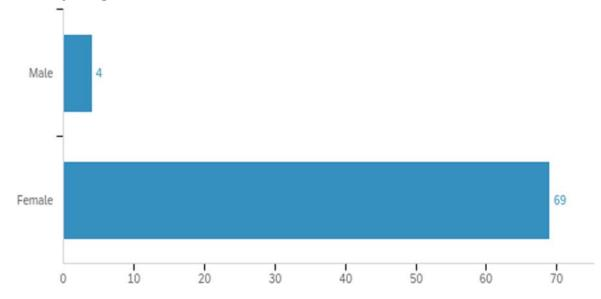
We very much want to hear from you and appreciate your input. Please call 1-800-96-ADOPT if you have questions.

Thank you in advance for your response.

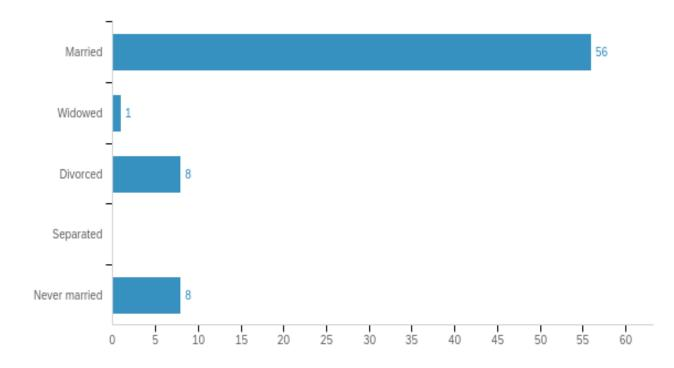


Please indicate your current age range:

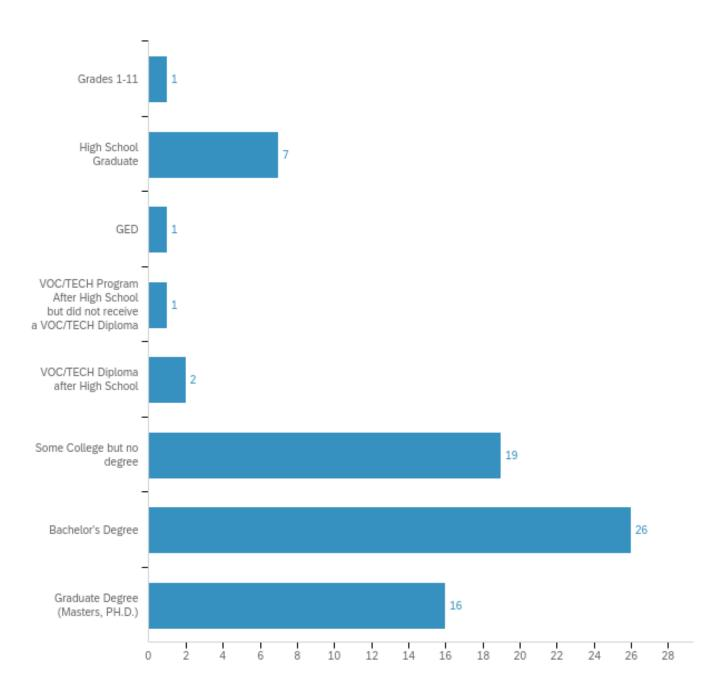
Please indicate your gender.



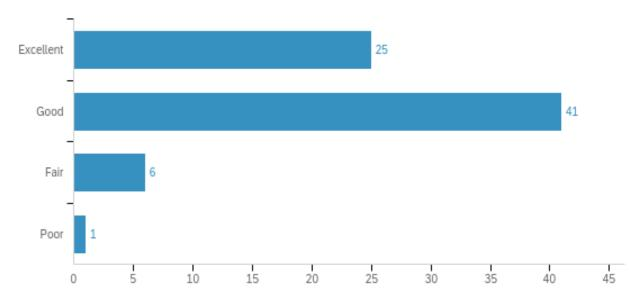
Are you currently ...



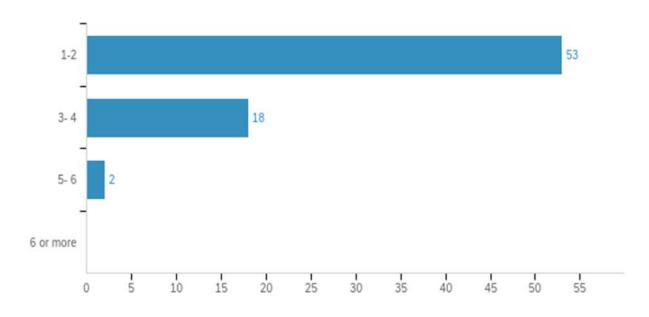
What is the highest level of schooling you have completed?



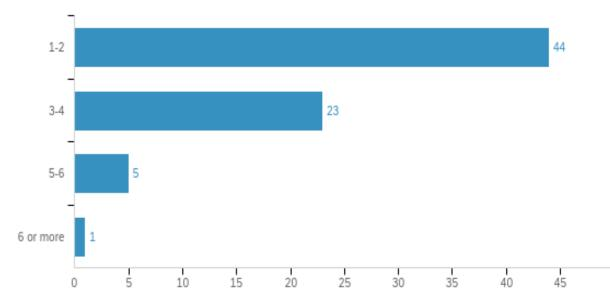
In general, how would you describe your physical health? Would you say it is ...



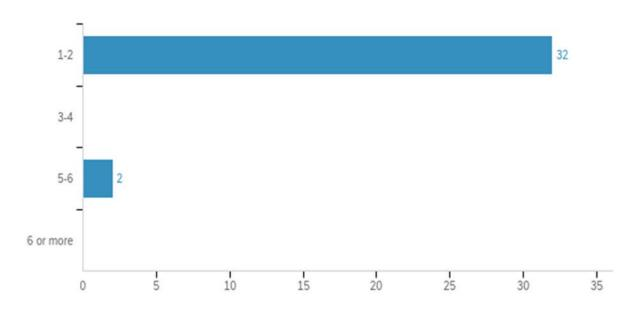
Please indicate how many adults age 18 and older, including yourself, currently reside in your household?



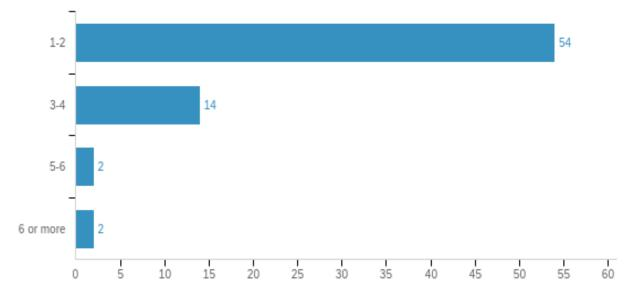
Please indicate how many children (under age 18) currently reside in your home?



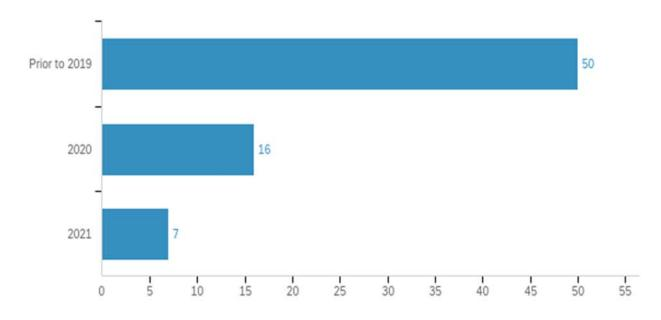
Of the children living in your home, how many are your biological children?



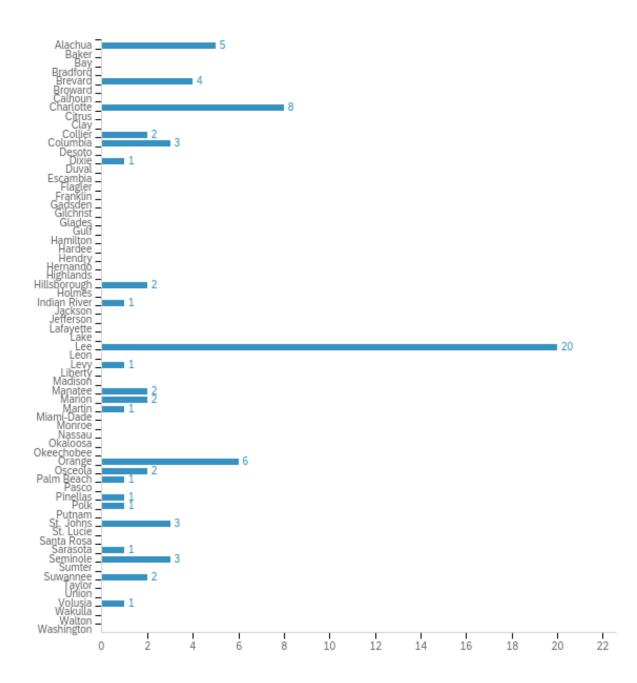
Of the children living in your home, how many were adopted?



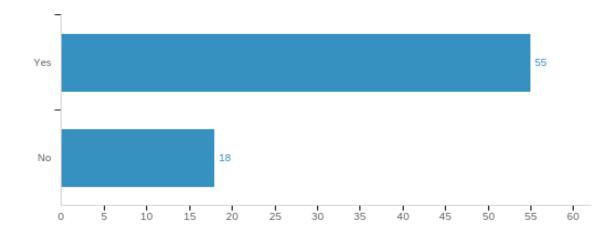
In what year did your first adoption finalize?



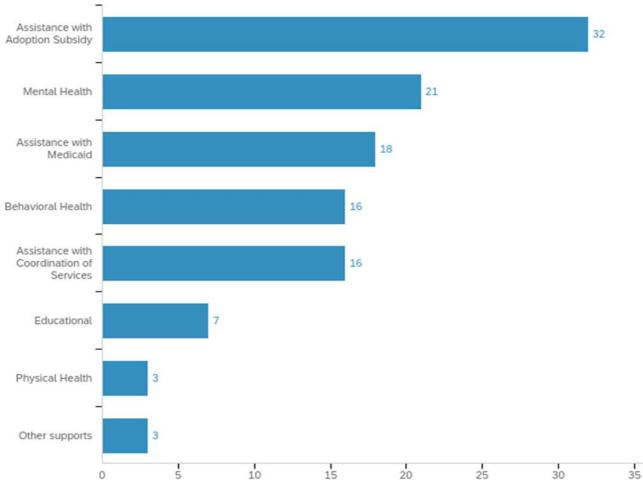
In what county did you finalize your Adoption



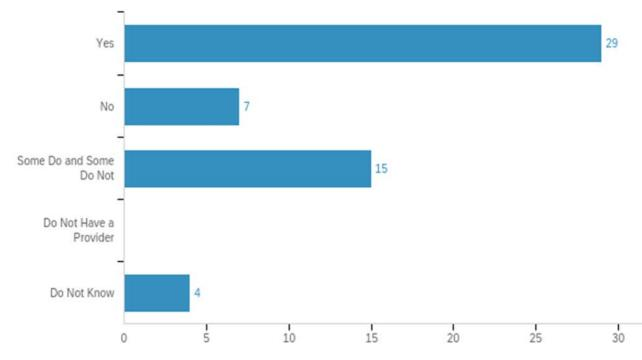
Has your family received Post Adoption Services/Supports since finalization?



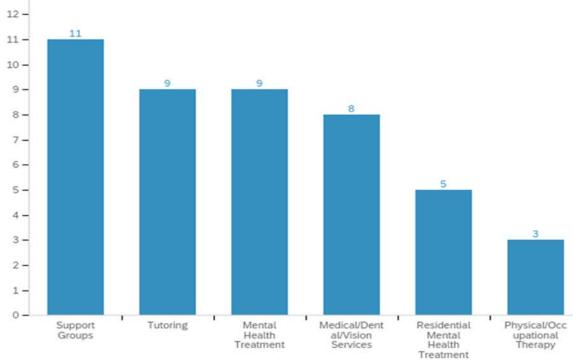
What type of Post Adoption Services has your family received. Please select all that apply.



Do you feel the providers of the Post Adoption Services understood the issues that your adopted child and family have related to adoption?

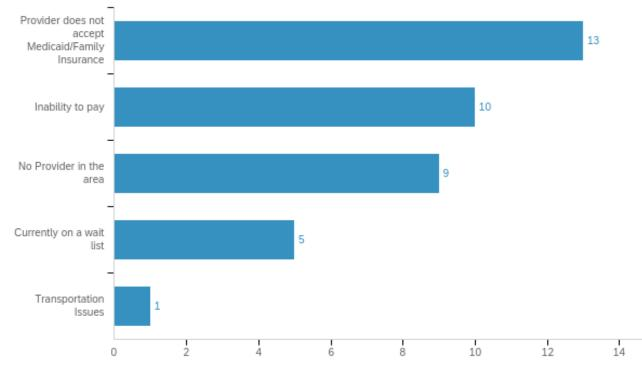


What services have you tried to access but are unable to receive? Please select all that apply.

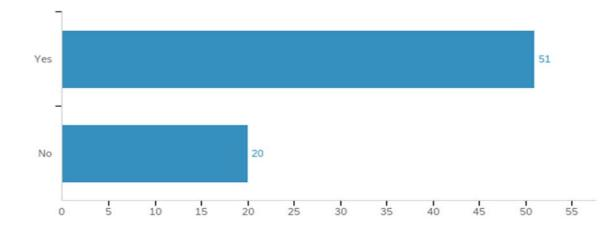


ct all that apply.

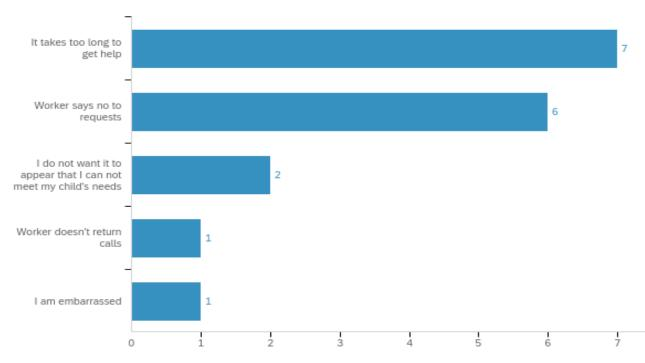
A service my child and/or my family needs is unavailable because of the following: Please select all that apply.



Do you feel comfortable asking your Post Adoption Worker for additional help/assistance?



Please indicate why you are uncomfortable asking your Post Adoption Worker for additional help/assistance?



Is there a service or support that you want your post adoption worker to provide that is currently not being provided? Please select all that apply.

